## Cambridgeport

### SUBMITTAL

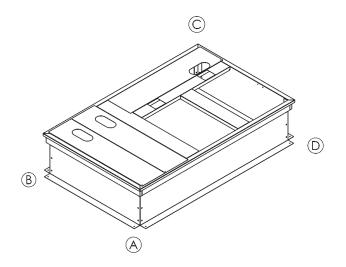
# SUBMITTED TO \_\_\_\_\_\_\_ COMPANY \_\_\_\_\_\_ JOB NAME \_\_\_\_\_\_ EQUIPMENT \_\_\_\_\_ SIGNATURE \_\_\_\_\_\_ DATE

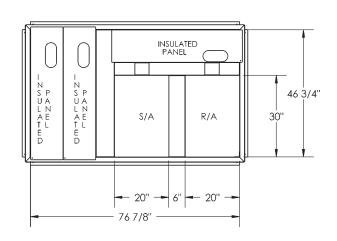
## SLOPE ROOF CURB FOR YORK ROOFTOP UNITS

BP, DF, DH, DM 078-150 XH, XP, ZH, ZP 078-150 DR 090-150 DJ150

PART # PART #

Slope Roof Curb over 1" up to 2" per Ft. 1009804 Slope Roof Curb 2" up to 3" per Ft. 1009805





HEIGHT OF	HEIGHT OF	HEIGHT OF	HEIGHT OF
CORNER A	CORNER B	CORNER C	CORNER D

#### **FEATURES**

FULLY ADJUSTABLE HEIGHT AND PITCH UP TO 1" PER FOOT IN ANY DIRECTION

MITERED TOP CORNERS

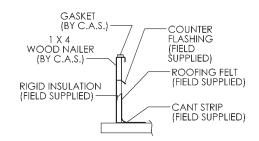
ROOF CURB FABRICATED OF HEAVY GAUGE GALVANIZED STEEL

FULL PERIMETER WOOD NAILER

PRE-PUNCHED ASSEMBLY HOLES AND HARDWARE INCLUDED FOR -

DUCT SUPPORT INSTALLATION

ROOF CURB IS SHIPPED UNASSEMBLED



03/08 231